

# CRESCAT LONG/SHORT HEDGE FUND COMPOSITE

From 1 May 2000 to 30 June 2020

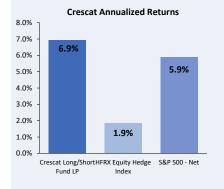
Crescat Capital LLC 1560 Broadway, Suite 2270 Denver, CO 80202 Phone: (303) 271-9997

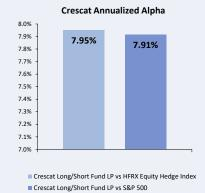
\$4,500,000 \$4,000,000 \$3,500,000 \$3,000,000 \$2,500,000 \$1,500,000 \$1,500,000

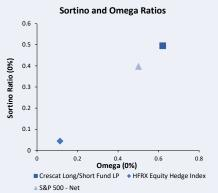
■ Crescat Long/Short Fund LP	S&P 500 - Net	HFRX Equity Hedge Index

Net Monthly Performance										Fu	II Year or \	/TD			
Year	Jan	Feb	Mar	Apr	May	Jun	Jul	Aug	Sep	Oct	Nov	Dec	CLSC	HFRXEH	S&P 500
2020	-6.5%	-2.4%	15.1%	1.6%	-3.6%	14.3%							17.8%	-6.3%	-3.1%
2019	-9.9%	-6.2%	-2.5%	-9.3%	8.3%	-5.9%	4.0%	9.0%	-4.7%	1.6%	-5.0%	2.4%	-18.6%	10.7%	31.5%
2018	-4.4%	8.0%	2.8%	-1.3%	0.9%	4.0%	-4.8%	-3.8%	0.7%	16.3%	-4.9%	17.8%	32.3%	-9.4%	-4.4%
2017	0.8%	-0.5%	-2.1%	-1.7%	1.6%	-1.6%	-5.2%	2.2%	-2.0%	-3.1%	-2.2%	-1.6%	-14.6%	10.0%	21.8%
2016	3.4%	2.8%	-3.4%	0.0%	-0.2%	-0.8%	-0.2%	-2.8%	-1.6%	-5.3%	4.6%	0.9%	-3.0%	0.1%	12.0%
2015	1.3%	2.4%	0.4%	-2.4%	2.5%	-1.2%	1.7%	-1.5%	3.9%	1.2%	0.7%	0.1%	9.1%	-2.3%	1.4%
2014	9.3%	3.9%	-4.0%	-1.8%	-0.5%	4.4%	-2.3%	4.2%	-2.2%	2.5%	5.2%	3.1%	23.2%	1.4%	13.7%
2013	5.2%	-0.5%	5.1%	-6.8%	3.6%	-5.6%	7.0%	-1.8%	-0.1%	-2.1%	0.9%	3.3%	7.5%	11.1%	32.4%
2012	-1.0%	-0.7%	-0.6%	-2.8%	-1.1%	1.8%	2.9%	6.4%	5.0%	-4.6%	-0.4%	-1.5%	2.9%	4.8%	16.0%
2011	-7.1%	6.7%	-0.1%	2.4%	-5.1%	-4.3%	1.7%	5.1%	-5.4%	2.0%	1.4%	-0.9%	-4.4%	-19.1%	2.1%
2010	-2.9%	1.5%	-1.7%	5.4%	-2.9%	1.8%	-4.9%	4.9%	5.6%	5.3%	7.2%	3.8%	24.5%	8.9%	15.1%
2009	5.9%	-5.2%	2.2%	-4.8%	21.0%	-3.5%	0.3%	-5.3%	4.4%	4.8%	5.0%	-4.7%	18.7%	13.1%	26.5%
2008	-10.1%	12.1%	-0.6%	0.1%	7.1%	0.6%	-14.9%	-6.2%	-4.9%	5.1%	-3.4%	5.3%	-12.2%	-25.5%	-37.0%
2007	2.0%	0.0%	6.6%	3.6%	1.6%	3.6%	1.7%	3.9%	5.3%	7.3%	-2.6%	5.0%	44.7%	3.2%	5.5%
2006	6.1%	-4.4%	2.1%	3.0%	-3.1%	-1.4%	2.3%	-4.8%	-3.7%	-0.1%	-1.1%	-0.4%	-5.8%	9.2%	15.8%
2005	3.5%	14.6%	0.0%	-6.3%	2.8%	5.6%	4.1%	1.5%	5.3%	-3.4%	3.2%	1.7%	36.2%	4.2%	4.9%
2004	-2.2%	1.6%	0.3%	-5.0%	4.0%	-0.3%	0.1%	-5.7%	8.9%	-3.9%	3.1%	-10.9%	-10.7%	2.2%	10.9%
2003	0.2%	-2.7%	2.4%	2.8%	12.4%	-1.5%	4.2%	5.1%	-0.1%	4.2%	-2.0%	-0.8%	26.0%	14.5%	28.7%
2002	-1.4%	2.9%	-0.3%	2.5%	-0.8%	-2.5%	-7.3%	-0.1%	-3.9%	8.4%	11.4%	-5.8%	1.6%	2.1%	-22.1%
2001	12.2%	-2.7%	4.1%	12.8%	-0.6%	-3.6%	-1.5%	-10.5%	-12.9%	9.2%	-3.1%	0.9%	0.7%	9.0%	-11.9%
2000					-0.2%	-0.6%	-2.4%	-0.8%	-2.1%	-5.0%	-2.3%	6.4%	-7.0%	17.0%	-9.1%

## Risk and Return Measures Since Inception vs. Benchmarks







Annualized Returns	CLSC	HFRXEH	S&P 500	Strategy Description
One Year	25.7%	-2.1%	7.5%	Guided by Crescat's fundamental stock-scoring model and macro themes, our equity-only
Three Year	3.9%	-0.1%	10.7%	hedge fund seeks to deliver alpha from long and short stock picking combined with
Five Year	2.2%	-0.3%	10.7%	intrepid navigation of the business cycle. This fund can be tactically net short ahead of and
Since Inception	6.9%	1.9%	5.9%	during probable bear markets.
Historical Data - Since Inception	CLSC	HFRXEH	S&P 500	Firm Mission and Investment
Cumulative Return	285.5%	44.9%	216.7%	Crescat is a global macro asset management firm. Our mission is to grow and protect
Cumulative VAMI	\$386	\$145	\$317	wealth over the long term. We deploy tactical investment themes based on proprietary
Omega Ratio (0%)	0.62	0.11	0.50	value-driven equity and macro models. Our goal is industry leading absolute and risk-
Sortino Ratio (0%)	0.65	0.33	0.55	adjusted returns over complete business cycles with low correlation to common

Sortino Ratio (0%) Sharpe Ratio (0%) Downside Deviation (0%)	0.65 0.30 10.7%	0.33 0.03 5.6%	0.55 0.29 10.7%	adjusted returns over complete business cycles with low correlation to common benchmarks.			
Upside Capture	-	31.5%	85.8%	Terms			
Downside Capture	-	9.9%	24.3%	Management Fee:	1.5% Annual		
Up/ Down Capture Ratio	-	3.2	3.5	Incentive Allocation:	20% Annual Above HWM		
Monthly Alpha	-	7.9%	8.0%	Minimum Investment:	\$100,000.00		
Annualized Alpha	-	7.9%	8.0%	Liquidity:	Monthly (One Year Soft Lock)		
Beta	-	0.09	0.29	Custodian:	JP Morgan		
Correlation	-	0.08	0.11	Auditor:	Deloitte		



## CRESCAT LONG/SHORT HEDGE FUND COMPOSITE

From 1 May 2000 to 30 June 2020

Crescat Capital LLC 1560 Broadway, Suite 2270 Denver, CO 80202 Phone: (303) 271-9997

### Important Disclosures

Crescat Capital LLC manages hedge funds and separate accounts through its wholly owned subsidiary, Crescat Portfolio Management LLC, an investment adviser registered with the U.S. Securities and Exchange Commission. Registration as an investment adviser does not imply a certain level of skill or training.

Crescat Portfolio Management claims compliance with **Global Investment Performance Standards (GIPS®)**. Prospective clients can obtain a compliant presentation and the firm's list of composite descriptions by contacting Crescat by phone at (303) 271-9997, or by visiting our website at <a href="www.crescat.net/resources/due-diligence/">www.crescat.net/resources/due-diligence/</a>. Returns are presented <a href="mailto:net/resources/due-diligence/">net/resources/due-diligence/</a>. Returns a presented <a href="mailto:net/resources/due-diligence/">net/resources/due-diligence/<a href="mailto:net/resources/due-diligence/">net/

#### **Strategy and Composite Description**

The Crescat Long/Short Hedge Fund Composite includes all accounts that are managed according to the firm's long/short equity hedge fund strategy over which the manager has full discretion. Results reflect the fund when it was managed at another entity. Net performance is calculated based upon an unrestricted, full fee paying investor who came in at inception. Investment results shown are for taxable and tax-exempt accounts and include the reinvestment of all earnings. Any possible tax liabilities incurred by the taxable accounts have not been reflected in the net performance. Performance results are time-weighted net of trading commissions and other transaction costs including non-recoverable withholding taxes. An individual limited partner's results may vary due to the timing of capital transactions, high watermarks, and performance. This hedge fund strategy strives to grow and protect client capital through an actively-managed, prudently-diversified, long-biased, long/short equity portfolio comprised of liquid large- and mid-cap global equities. Fund investing involves risks, including possible loss of principal. Short sales by a fund involve loss potential since the market price of securities sold short may continuously increase. It is anticipated the fund will frequently adjust the size of its long and short positions and thus may experience high portfolio turnover and increased brokerage costs. The funds may use a moderate amount of leverage which could result in greater losses than if the funds were not leveraged. The manager follows a multi-disciplinary, value-based investment process with risk controls. The strategy blends top-down, macroeconomic analysis with bottom-up, fundamental valuation. Various economic influences can have a big effect on investment returns. For example, the performance of the Crescat hedge funds and large cap strategy was negatively impacted by the Global Financial Crisis. The investment team's macroeconomic analysis includes the valuation of currencies, commodities, industries, and markets in order to develop global macroeconomic investment themes that are expressed in the strategy through long and short equity positions. The manager may trade and invest in individual equities as well as exchange-traded funds and related options. The strategy employs a moderate amount of leverage within constraints based on the investment team's assessment of market risks and opportunities. The strategy's bottom-up approach to equity valuation starts with a proprietary, fundamental, quantitative model that was originally built in 1997 by the firm's Chief Investment Officer, Kevin C. Smith, CFA. The model applies an innovative and robust discounted-free-cash-flow methodology to produce daily valuations of the top 2,000 largest and most-liquid global equities that trade on a U.S. exchange. The fundamental quant model has been consistently refined and applied to managing this strategy since its inception. The investment team performs additional qualitative analysis to validate buy and sell signals generated by the model and to integrate model-driven ideas with the firm's macro themes. The goal of the strategy is to generate high risk-adjusted returns as measured by top-decile Alpha, Sortino Ratio, Omega Ratio, and Gain-Loss Ratio that are in the top 10% of all global hedge fund managers over the long term whose strategy is predominantly long/short equity. The model fee used for performance posted above is representative of a full fee paying account that joined at the inception of the rund. Before 1/1/2003, the results reflect accounts managed at a predecessor firm.

#### **Benchmark Descriptions**

The S&P 500 Index is perhaps the most commonly followed stock market index. It is considered representative of the US stock market at large. It is a market-cap-weighted index of the 500 largest and most liquid companies listed on the NYSE and NASDAQ exchanges. While the companies are U.S. based, most of them have broad global operations. Therefore, the index is representative of the broad global economy. It is a suitable benchmark for the Crescat Long/Short Hedge Fund Composite which has also traded extensively in large, highly-liquid global equities through U.S.-listed securities.

The HFRX Equity Hedge Index represents an investable index of hedge funds that trade both long and short in global equity securities. Managers of funds in the index employ a wide variety of investment processes. They may be broadly diversified or narrowly focused on specific sectors and can range broadly in terms of levels of net exposure, leverage employed, holding period, concentrations of market capitalizations and valuation ranges of typical portfolios. It is a suitable benchmark for Crescat Long/Short Fund because it has also been predominantly composed of long and short global equities since inception.

Returns for the S&P 500 Total Return Index include the reinvestment of income and do not include transaction fees, management fees or any other costs. The performance and volatility of the funds will be different than those of the indexes. One cannot invest directly in an index. Benchmarks are unmanaged and provided to represent the investment environment in existence during the time periods shown

# Private Securities Offering Legend For Crescat Global Macro Fund LP and Crescat Long/Short Fund LP (Hereafter "Crescat fund or Crescat funds")

- Only accredited investors and qualified clients will be admitted as limited partners to a Crescat fund. For natural persons, investors must meet SEC requirements including minimum annual income or net worth thresholds.
- Crescat funds are being offered in reliance on an exemption from the registration requirements of the Securities Act of 1933 and are not required to comply with specific disclosure requirements that apply to registration under the Securities Act.
- The SEC has not passed upon the merits of or given its approval to the Crescat funds, the terms of the offering, or the accuracy or completeness of any offering materials.
- A registration statement has not been filed for any Crescat fund with the SEC.
- Limited partner interests in the Crescat funds are subject to legal restrictions on transfer and resale. Investors should not assume they will be able to resell their securities.
- · Investing in securities involves risk. Investors should be able to bear the loss of their investment.
- Investments in the Crescat funds are not subject to the protections of the Investment Company Act of 1940.
- Performance data represents past performance, and past performance does not guarantee future results.
- Performance data is subject to revision following each monthly reconciliation and annual audit. Current performance may be lower or higher than the performance data presented.
- Crescat is not required by law to follow any standard methodology when calculating and representing performance data. The performance of Crescat funds may not be directly comparable to the performance of other private or registered funds.
- Investors may obtain the most current performance data and private offering memorandum for a Crescat fund by contacting Linda Smith at Ismith@crescat.net or (303) 228-7371.
- See the private offering memorandum for each Crescat fund for complete information and risk factors.